RESEARCH Open Access



Non-pharmacological labor pain management and associated factor among skilled birth attendants in Amhara Regional State health institutions, Northwest Ethiopia

Almaz Aklilu Getu^{1*}, Simegnew Asmer Getie¹, Getahun Belay Gela¹, Eleni Admassu Maseresha², Birhanu Elifu Feleke² and Alemtsehay Mekonen Muna²

Abstract

Background: Healthcare providers have a responsibility to provide pain management support to women during labor. Labor pain management in low and middle income countries primarily relies on non-pharmacological methods, as there is little access to pharmacologic pain management. This study aimed to determine the utilization of non-pharmacological labor pain management (NPLPM) and associated factors among skilled birth attendants (SBAs) in Amhara Regional State health institutions, Ethiopia.

Methods: A cross-sectional study was conducted on 592 SBAs working in the Amhara Region, Ethiopia. A multistage sampling was used to collect data using a pretested interview-administered questionnaire. Descriptive analysis was done to characterize the study population. Logistic regression was used to model predictors of NPLPM utilization among SBAs, including age, qualifications, type of medical institution, knowledge, attitudes, and the presence of a protocol.

Result: Nearly forty seven percent 277(46.8%) of SBAs in the study cohort utilized NPLPM. SBAs who had adequate knowledge of NPLPM had 2.8 times increased odds of using NPLPM than SBAs who had inadequate knowledge. (95%CI 1.89–4.014). SBAs who had a positive attitude had 4.12 times increased odds of using NPLPM than SBAs with a negative attitude (95%CI 2.36, 7.2). SBAs who had labor a pain management protocol in their facility had 3.98 times increased odds of using NPLPM than those who didn't have a labor pain management protocol (95%CI 1.83, 8.62).

Conclusions: The analysis pointed to a gap in the utilization of NPLPM in the Amhara Region facilities studied. Less than half of SBAs used NPLPM when caring for laboring women. Professional factors related to use of NPLPM included the age of SBAs, their attitudes, level of education, and knowledge concerning pain management. NPLPM was also significantly associated with the availability of labor pain management protocols.

Keywords: Non-pharmacological, Pain management, Skilled birth attendant, Ethiopia

Full list of author information is available at the end of the article

Background

Labour pain is a universal concern for women. Addressing pain relief during childbirth is a way of promoting a satisfactory birth experience and a healthy reproductive



© The Author(s) 2020. **Open Access** This article is licensed under a Creative Commons Attribution 4.0 International License, which permits use, sharing, adaptation, distribution and reproduction in any medium or format, as long as you give appropriate credit to the original author(s) and the source, provide a link to the Creative Commons licence, and indicate if changes were made. The images or other third partial in this article are included in the article's Creative Commons licence, unless indicated otherwise in a credit line to the material. If material is not included in the article's Creative Commons licence and your intended use is not permitted by statutory regulation or exceeds the permitted use, you will need to obtain permission directly from the copyright holder. To view a copy of this licence, visit http://creativecommons.org/licenses/by/4.0/. The Creative Commons Public Domain Dedication waiver (http://creativecommons.org/publicdomain/zero/1.0/) applies to the data made available in this article, unless otherwise stated in a credit line to the data.

^{*}Correspondence: almakel@yahoo.com

¹ Department of Midwifery, College of Medicine and Health Science, BahirDar University, BahirDar, Ethiopia

Getu et al. Reprod Health (2020) 17:183 Page 2 of 8

outcome for women [1, 2, 4]. Non-pharmacological labor pain management (NPLPM) methods are noninvasive, cheap, simple [4–6], effective for prevention of postpartum depression [7–9] and postpartum hemorrhage [10] along with increasing maternal satisfaction [11, 12].

In many developed countries, pain relief in labor is considered as a routine part of intrapartum care and all women have access to the method of pain relief that they choose. However, in developing countries, including Ethiopia, options for labor pain alleviation are very limited [12–17] particularly in the Amhara region where there is no utilization of pharmacologic labor pain management techniques [18].

In previous study the possible barrier was not properly identified additionally it was done only on referral hospitals. This study, expands upon the published research documenting poor utilization of labor pain management across regional referral facilities [18]. This research was conducted to determine the utilization of non-pharmacological labor pain management and associated factors in all type of governmental health institutions in the Amhara Region, Ethiopia.

Methods

An institution based cross-sectional study design was implemented among skilled birth attendants who were working in Amhara Region governmental health institutions from May 1 to 30 2019. Amhara Regional State is one of the nine regional states in Ethiopia. This region has a population of 21,134,988 of whom about 4,897,566 are women in reproductive age and the region have 51 hospitals and 839 health centers; among these five are referrals hospitals, four general and 42 primary hospitals. The hospitals have a total of 1023 skilled birth attendants. These hospitals have 646 beds for labor and delivery service and approximately 84,440 deliveries per year [19]. The health centers have a total of 3023 skilled birth attendants and 12,900 deliveries per year. In this study, all health professionals who had been working in labor and delivery ward were included in the study. Those classified as skilled birth attendants included Obstetrician/Gynecologists, Residents, General Practitioners (GP's), midwives, nurses, health officers and emergency surgeons.

The sample size was calculated using a single population proportion formula, by considering the following assumptions. The proportion (p) consider as 50%, 95% confidence level of $Z\!=\!1.96$, 5% of absolute precision. By adding 5% for non-response and considering design effect 2 the final sample size was calculated to be 605.

Multistage sampling technique was applied. A stratified sampling technique was used to classify the health institutions into four categories (referral hospitals, general hospital, primary hospitals and health centers) which were considered on distinction of assigned professionals, service delivery and client flow as gynecologist/obstetrician was not assigned at primary hospitals and health centers in the region.

Among the four strata simple random sampling technique was employed to select out the eligible facilities: 3 referral hospitals out of 5, 2 general hospitals out of 4, and 20 primary hospitals out of 42 in the region. Fifty two health centers were randomly selected from the 839 eligible health centers. Finally, all skilled birth attendants in randomly selected hospitals and health centers were included in the study.

The study participants were all health professionals (gynecologist, residents, GP (general practitioner), midwives, nurses, health officers and emergency surgeons) working in labor and delivery ward. We excluded students (interns, midwifes and nurses) from the study.

Utilization of nonpharmacological labor pain management was the outcome variable whereas socio demographic characteristics, Health professional factors (knowledge, attitude) and Institutional factors (type of health institution, and availability of protocols) were taken to be independent variables.

Questionnaire was developed after an extensive review of the literature. The tool was modified and finalized according to the suggestions and recommendations of local experts. A pre-tested structured interview questionnaire was used for data collection. Five supervisors and ten Bachelor of Science (BSc) midwives were employed as data collectors. Training was given to data collectors and to the research supervisors. A pretest was conducted with 30 skilled birth attendants randomly chosen from a population outside of the study area. Questionnaires were cleaned daily by data collection supervisors under the primary investigator's oversight. Questionnaires were checked for completeness, consistency and when missing items were discovered, the items were collected and coded appropriately.

The collected data was checked for completeness and consistency by the supervisors under the guidance of the primary investigator. Data was cleaned, coded and entered into EPI data 3.1 and exported for analysis to SPSS version 20. Descriptive statistics were computed to describe data. Bivariable analysis was done and all variable with p < 0.2 was analyzed in multivariable logistic regression model to identify the association between explanatory and outcome variables. Adjusted Odds ratio (OR) with 95% CI was calculated in order to measure the strength of association between explanatory variables and the outcome variable, with the level of statistical significance set at p < 0.05.

Getu et al. Reprod Health (2020) 17:183 Page 3 of 8

ResultSocio-demographic characteristics

A total of five hundred ninety-two skilled birth attendants were enrolled in this study with a response rate of 97.8%. The mean age of respondents was 27.6 years with SD of 3.3 years of this majority. Over eight one percent (81.1%) of the participants were in the age range between 20 and 29 years. The majority of respondents were orthodox Christians (95.1%). More than half (60.1%) of the participants were male and majority (85.5%) of the participants were midwives followed by medical doctors.

Regarding the educational status more than half (54.1%) of respondents had BSc degrees and 10.2% of the skilled birth attendants had postgraduate degrees. The breakdown of facilities reported that respectively participants were from referral hospitals, general hospitals and primary hospitals (33.1%, 7.9% and 32.6% (Table 1).

Knowledge and attitude of skilled birth attendants on non-pharmacological labor pain management

This study revealed that 541(91.4%) of respondents knew about NPLPM, with the most commonly known NPLPM methods being continuous labor support, allowing freedom of movement and positioning according to maternal preference (Fig. 1). Nonpharmacological labor pain management was also almost universally acknowledged by the skilled birth attendants as absent of adverse side effects (Fig. 2).

Training in non-pharmacological pain management during labor

Approximately ninety six percent of the skilled birth attendants (95.5%) reported that they did not have any additional training in non-pharmacological labor pain management techniques. Less than one percent (0.5%) of the participants responded that they had received NPLPM training during their careers.

Regarding professional attitude on NPLPM, more than half of the 343 SBA's (57.9%) believed that the women should resist labor pain which was explained by women was expected to cope labor pain by her selves considered as it was natural but 464(88.4%) of the providers recommended the use of NPLPM for laboring women in the same way 476(80.4%) of respondents believed that pain relief in labor was necessary.

Table 1 Distribution of professionals by their sociodemographic characteristic in ARS health institutions, Northwest Ethiopia, May 1–30, 2019 (n = 592)

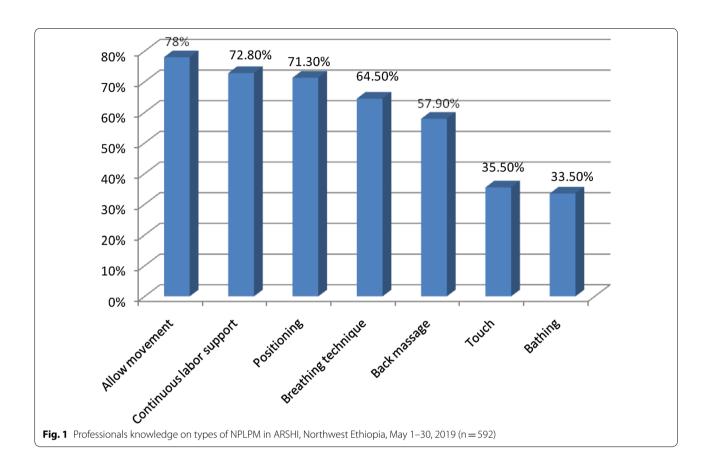
Characteristics	Frequency (n)	Percent (%)
Age		
20-29	489	81.1
30-39	90	15.2
>40	18	3
Sex		
Male	356	60.1
Female	236	39.9
Religion		
Orthodox	563	95.1
Muslim	26	4.4
Others*	3	.5
Profession		
Midwife	506	85.5
Medical Doctor	36	6.2
Nurse	26	4.4
Emergency surgery	24	4
Level of education		
Degree	320	54.1
Diploma	212	35.8
Master	29	4.9
Resident	24	4.1
Gynecologist	7	1.2
Year of experience		
1–5	361	61
6–9	208	35.1
>=10	23	3.9
Type of health institution		
Referral hospital	196	33.1
General hospital	47	7.9
Primary hospital	193	32.6
Health center	156	26.4

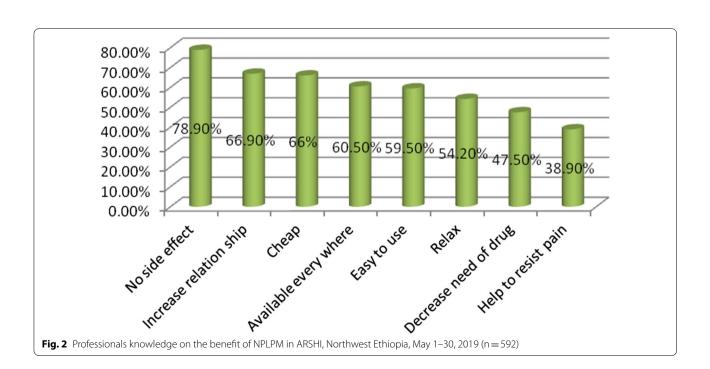
^{*} Protestant and catholic

Utilization of non-pharmacological labor pain management

Among 592 respondents 420(70.9%) thought that NPLPM was the best method of labor pain management. Almost thirty percent of the providers (n = 172; 29.1%) favored pharmacologic pain management. In this study, utilization of non-pharmacological labor pain management was utilitized by 46.8% of providers in Amhara Region's State hospital institutions. The most commonly used NPLPM method was continuous labor support (76.6%) followed by allowing movement (ambulation) and relaxation 70.3%, 60.3% respectively. Lack of knowledge (42%) was among the most common reason for providers not utilizing NPLPM (Fig. 3).

Getu et al. Reprod Health (2020) 17:183 Page 4 of 8





Getu et al. Reprod Health (2020) 17:183 Page 5 of 8

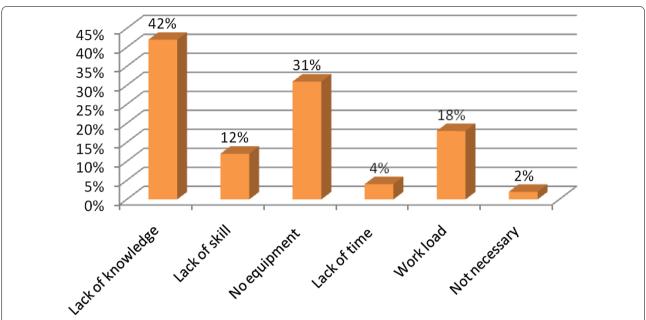


Fig. 3 Reason of skilled birth attendants for non utilization of non-pharmacological labor pain management in ARSHI, Northwest Ethiopia, May 1–30, 2019 (n = 315)

Factors associated with utilization of NPLPM

In the bivariate analysis, professional age, type of health institution, professional qualification, level of knowledge, attitude and presence of labor pain management protocol were significant at p-value < 0.05 level of significance. Among these, professional age, level of knowledge, attitude and presence of labor pain management protocol remained significant in the multivariable model.

Professional age 20–29 had 4.9 times greater odds of utilization of NPLPM compared to professional age 30 and older. {AOR=4.9, 95% CI=(2.24–10.77)},those professionals who had adequate knowledge on NPLPM had 2.8 times increased odds of utilizing NPLPM than those with inadequate knowledge {AOR=2.8, 95% CI=(1.89–4.14)}, similarly professionals who had positive attitude on NPLMPM had 4.1 times increased odds of utilizing NPLPM compared to professionals with negative attitude {AOR=4.12, 95% CI=(2.36–7.2)} and those with a labor pain management protocol in their health institution had 3.9 times increased odds of utilizing NPLPM than their counterparts. {AOR=3.98, 95% CI=(1.83–8.62)} (see Table 2).

Discussion

This study tried to determine utilization of non-pharmacological labor pain management which was carried out for the first time in all level of governmental health institutions and identify barriers for its use in ARSHI, North West Ethiopia.

The present study established that the proportion of skilled attendants utilizing non-pharmacologic labor pain management methods were 46.8%. This study finding is in line with the study done in Tigray (Ethiopia) and Egypt that was 43.3% and 44.9% respectively [20, 21]. However, it is higher than the study done in Ethiopia which was 40.1% [18]. This may be due to a difference in the study period, level of health institution and sample size, this study was conducted only in referral hospitals but the current study includes all levels of the health institution.

The current study found that one of the barriers to poor utilization of NPLPM was inadequate knowledge of skilled birth attendants about NPLPM. SBA who have adequate knowledge of NPLPM was 2.8 times more likely to use the NPLPM method than SBA who have inadequate knowledge. {AOR (95%CI) = 2.8(1.89–4.014)} similarly lack of knowledge is one of the barriers for the use of NPLPM in Kenya and Nigeria [22, 23].

Professional who have a positive attitude is 4.12 times more likely to give NPLPM than SBA with negative attitude.{AOR(95%CI)=4.12 (2.36,7.2)} in this study 80.4% of respondents believed that pain relief in labor is necessary which is similar to study done in Egypt and India 78% and 92% respectively [21, 24].

Based on a current study there is a significant difference in the level of qualification for the utilization of NPLPM being a high-level profession is a protection for

Getu et al. Reprod Health (2020) 17:183 Page 6 of 8

Table 2 Bivariate and multivariate analysis of factors associated with utilization of NPLPM in ARSHI, Northwest Ethiopia, May 1–30, 2019 (n = 592)

	Utilization of NPLPM		COR (95%CI)	AOR (95%CI)
	Yes (%)	No (%)		
Age				
20-29	268 (96.7%)	252 (80%)	7.4 (3.62, 15.28)	4.92 (2.24, 10.77)**
>=30	9 (3.2%)	63 (20%)	1	1
Qualification [®]				
Lower	90 (35.2)	122 (38.7%)	1	1
medium	164 (64.3)	156 (49.5%)	1.42 (1.01,2.02)	1.59 (1.06,2.41)
Higher	23 (9%)	37 (11.7%)	0.84 (0.47,1.52)	0.66 (0.33,1.31)**
Type of institution				
Referral hospital	85 (30.6)	111 (35.2%)	0.81 (0.53,1.23)	0.63 (0.37,1.04)
General hospital	15 (5.4%)	32 (10.1%)	0.49 (0.25,0.98)	0.47 (0.22,1.01)
Primary hospital	101 (36.4%)	92 (29.2%)	1.16 (0.76,1.76)	1.17 (0.72,1.93)
Health center	76 (27.4%)	80 (25.3%)	1	1
Knowledge				
Adequate	171 (61.7%)	101 (32%)	3.41 (2.43,4.79)	2.8 (1.89,4.14)**
Inadequate	106 (38.2%)	214 (67.9%)	1	1
Attitude				
Positive	252 (90.9%)	207 (65.7%)	5.26 (3.28,8.43)	4.12 (2.36,7.2)**
Negative	25 (9%)	108 (34.2%)	1	1
Availability of protocol				
Yes	29 (10.4%)	13 (4.1%)	2.71 (1.38,5.34)	3.98 (1.83,8.62)**
No	248 (89.5%)	302 (95.8%)	1	1

[®]Lower level: diploma in midwifery, medium level: BSc in midwifery and general practitioner, higher level: MSc, obstetrician and resident

the utilization of NPLPM. This difference may not be due to the variation in their level of knowledge on NPLPM instead this may due to the most highly qualified SBAs not follow laboring mother instead they may call for a consultation. This finding is supported by different studies done in Ethiopia, Bangladesh and Australia [18, 25, 26]. The current study revealed that 72% of midwives prefer the use of NPLPM rather only 55% of obstetrician prefer the use of NPLPM similarly obstetrician in Australia had a personal preference on pharmacological pain relief methods.

In this study availability of labor pain management protocol was a statistically significant predictor of utilization of NPLPM which was primarily identified by this study. SBA who had labor pain management protocols in their facility had 3.98 times more likely to use NPLPM than SBA who didn't have labor pain management protocol. {AOR (95%CI) = 3.98 (1.83, 8.62)} similarly unavailability of labor pain protocol was one of the barrier for the use of labor pain management in Tanzania [27].

The findings of this study should be viewed in light of the following limitations. The study population included only skilled birth attendant's who provide routine maternity care it excluded cadres like hospital, zonal and regional health managers who may have different experience and attitude towards the practice of labor pain management which is necessary when addressing barriers to implement good quality of care including pain relief additionally the study did not investigate the women's views about pain relief in labor.

Conclusion

The management of the mother's pain in labor is uncomprehensive. Professional age, knowledge, attitude, level of education and availability of labor pain management protocol were found significantly associated with the practice of non-pharmacologic labor pain management. The main barrier for poor utilization of NPLPM was the lack of knowledge, negative attitude and unavailability of pain management protocol.

Recommendation

Efforts need to be done to increase the awareness and attitude of SBAs about NPLPM through short term training.

Availability and use of labor pain management protocol to be considered as essential component of maternity care. Getu et al. Reprod Health (2020) 17:183 Page 7 of 8

Abbreviations

ARSHIs: Amhara Region State Health Institutions; FMOH: Federal Ministry of Health; GP: General practitioner; HCPs: Health care providers; IDI: In-depth interview; NPLPM: Non pharmacological labor pain management; RHs: Referral hospitals; SBA: Skilled birth attendant; SWI: Sterile water injection; TENS: Transcutaneous electrical nerve stimulation; WHO: World Health Organization.

Acknowledgements

We would like to acknowledge BahirDar University. We are very grateful to the Center for International Reproductive Health Training for financial support. We would like to thank Amhara regional health bureau, all skill birth attendants who participated in this study for their commitment to responding to our interviews. Our gratitude also goes to the data collectors and the staff at all levels of health institutions.

Authors' contributions

AA initiated the research project, wrote the research proposal, conducted the research, and did analysis, and wrote the manuscript. SA involved in proposal writing and did data entry.GB was involved in the write-up of the proposal and manuscript. BE contributed to data analysis and write-up.EA and AM participated in data analysis and revising the article. All authors read and approved the final manuscript.

Funding

Center for International Reproductive Health Training has funded this study. Center for International Reproductive Health Training had no role in the design, data collection, analysis and interpretation of data.

Availability of data and materials

The data sets generated during the study are available from the corresponding author upon request.

Ethics approval and consent to participate

Ethical approval was obtained from the institutional review board committee of College of Medicine and Health Sciences, BahirDar University. Letter of permission was obtained from ANRS Health Bureau respective health institutions; both written and verbal consent was obtained from study participants after the purpose of the study was explained. All information gained during data collection was kept confidential and any personal identification was not recorded on the questionnaire.

Consent for publication

Not applicable.

Competing interests

The authors declare that they have no competing interests.

Author details

¹ Department of Midwifery, College of Medicine and Health Science, BahirDar University, BahirDar, Ethiopia. ² School of Public Health, College of Medicine and Health Science, BahirDar University, BahirDar, Ethiopia.

Received: 16 September 2019 Accepted: 10 November 2020 Published online: 23 November 2020

References

- Klomp T, de Jonge A, Hutton EK, Hers S, Lagro-Janssen AL. Perceptions of labour pain management of Dutch primary care midwives: a focus group study. BMC Pregnancy Childbirth. 2016;16(1):6.
- 2. Takrouri M. Basis of obstetric analgesia and anesthesia during child birth. Internet J Health. 2009;9:2.
- Care PEP. Essential Antenatal, Perinatal and Postpartum Care. Training module WHO. 2002.
- Simkin P, Klein MC. Nonpharmacological approaches to management of labor pain. UpToDate online. 2007;15.

- Osório SMB, Silva Júnior LGd, Nicolau AlO. Assessment of the effectiveness of non-pharmacological methods in pain relief during labor. Northeast Netw Nursing J. 2014;15(1):174–84.
- Simkin P, Bolding A. Update on nonpharmacologic approaches to relieve labor pain and prevent suffering. J Midwifery Women Health. 2004;49(6):489–504.
- Fahimeh Sehhatie MM, Zhaleh VN. the effect of non-pharmaceutical methods of labor pain relief on mothers' postpartum depression: a randomized controlled trial. Int J Women Health Reprod Sci. 2015;3:48.
- Grace Lim KRL, Farrell LM, McCarthy AM, Francesca F, Wasan AD.
 Obstetric pain correlates with postpartum depression symptoms: a pilot prospective observational study. BMC Pregnancy Childbirth. 2020. https://doi.org/10.1186/s12884-020-02943-7.
- 9. Riazanova OV, Alexandrovich YS, Ioscovic AM. The relationship between labor pain management, cortisol level and risk of postpartum depression development: a prospective nonrandomized observational monocentric trial. Rom J Anaesth Intensive Care. 2018;25(2):123–30.
- Mahboubeh V, Elaheh S, Maryam K, Marziyeh H. Reviewing the effect of reflexology on the pain and certain features and outcomes of the labor on the primiparous women. Iran J Nurs Midwifery Res. 2010;15(1):302–10
- Kifle MM, Ghirmai FA, Berhe SA, Tesfay WS, Weldegebriel YT, Gebrehiwet ZT. Predictors of women's satisfaction with hospital-based intrapartum care in Asmara public hospitals, Eritrea. Obstetr Gynecol Int. 2017. https://doi.org/10.1155/2017/3717408.
- 12. Melese T, Gebrehiwot Y, Bisetegne D, Habte D. Assessment of client satisfaction in labor and delivery services at a maternity referral hospital in Ethiopia. Pan Afr Med J. 2014;17:76.
- 13. Ebirim LN, Buowari OY, Ghosh S. Physical and psychological aspects of pain in obstetrics. Pain in perspective: IntechOpen; 2012.
- McCauley M, Stewart C, Kebede B. A survey of healthcare providers' knowledge and attitudes regarding pain relief in labor for women in Ethiopia. BMC Pregnancy Childbirth. 2017;17(1):56.
- WHO. World Health Statistics. 2014. Geneva, Switzerland: WHO, 2014. http://www.who.int/whosis/whostat/2010/en/index.html. 2014;38:39.
- Roro MA, Hassen EM, Lemma AM, Gebreyesus SH, Afework MF. Why do women not deliver in health facilities: a qualitative study of the community perspectives in south central Ethiopia? BMC Res Notes. 2014;7(1):556.
- 17. Teshome M, Abdella A, Kumbi S. Partureints' need of continous labor support in labor wards. Ethiop J Health Dev. 2007;21(1):35–9.
- Bitew A, Workie A, Seyum T, Demeke T. Utilization of obstetric analgesia in labor pain management and associated factors among obstetric care givers in Amhara Regional State Referral Hospitals, Northwest Ethiopia: a hospital-based cross-sectional study. J Biomed Sci. 2016;5(2):3.
- 19. Report ARHB, 2016.
- Sahile E, Yemaneh Y, Alehegn A, Nigussie W, Salahuddin M, Yekoye A, et al. Practice of Labour Pain Management Methods and Associated Factors among skilled attendants working at General Hospitals in Tigray Region, North Ethiopia: Hospital Based Cross-Sectional Study Design. Health Sci J. 2017;11(4):4.
- Mousa O, Abdelhafez AA, Abdelraheim AR, Yousef AM, Ghaney AA, El Gelany S. Perceptions and practice of labor pain-relief methods among health professionals conducting delivery in Minia Maternity Units in Egypt. Obstetr Gynecol Int. 2018. https://doi.org/10.1155/2018/30609 53.
- Ramasamy P, Kwena A, Emarah A, Kangethe S. Knowledge, attitude, practice and barriers to educational implementation of nonpharmacological pain management during labor in selected hospitals, Kenya. Central Afr J Public Health. 2018;4(1):20.
- 23. Ogboli-Nwasor E, Adaji S, Bature S, Shittu O. Pain relief in labor: a survey of awareness, attitude, and practice of health care providers in Zaria, Nigeria. J Pain Res. 2011;4:227.
- 24. James JN, Prakash KS, Ponniah M. Awareness and attitudes towards labour pain and labour pain relief of urban women attending a private antenatal clinic in Chennai, India. Indian J Anaesth. 2012;56(2):195.
- Madden KL, Turnbull D, Cyna AM, Adelson P, Wilkinson C. Pain relief for childbirth: the preferences of pregnant women, midwives and obstetricians. Women Birth. 2013;26(1):33–40.
- 26. Tasnim S. Perception about pain relief during normal labour among health care providers conducting delivery. Med Today. 2010;22(1):20–3.

Getu et al. Reprod Health (2020) 17:183 Page 8 of 8

27. McCauley M, Danna VA, Mrema D, van den Broek N. "We know it's labour pain, so we don't do anything": healthcare provider's knowledge and attitudes regarding the provision of pain relief during labour and after childbirth. BMC Pregnancy Childbirth. 2018;18(1):444.

Publisher's Note

Springer Nature remains neutral with regard to jurisdictional claims in published maps and institutional affiliations.

Ready to submit your research? Choose BMC and benefit from:

- fast, convenient online submission
- thorough peer review by experienced researchers in your field
- rapid publication on acceptance
- support for research data, including large and complex data types
- gold Open Access which fosters wider collaboration and increased citations
- maximum visibility for your research: over 100M website views per year

At BMC, research is always in progress.

Learn more biomedcentral.com/submissions

